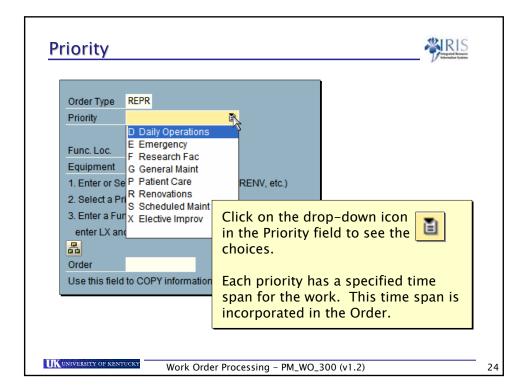
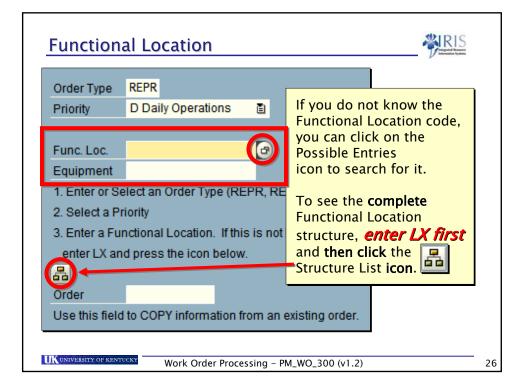


Туре	Name	
CASH	Cash Chargeout Order Example: Fraternity Work	
EVNT	Special Event Example: Commencement	
PREV	Preventive Maintenance Example: Oil HVAC regularly	
RENV	Renovation (Charged Out) Example: Install new bathroom	
REPR	Corrective (Repair) Example: Repair hinge on door	



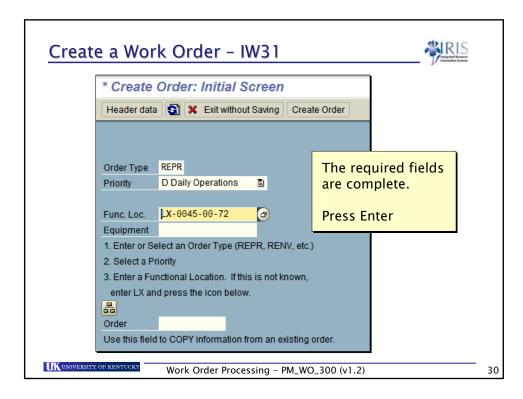
Description	Start	End	Area(s)
Emergency	10 Min	24 Hours	MPPD
Emergency	30 Min	24 Hours	CPPD, Housing
General Maint.	7 Days	30 Days	MPPD
Scheduleable Maint.	7 Days	30 Days	CPPD, Housing
Daily Operations	1 Day	2 Days	All
Research Fac. Res.	1 Hour	4 Hours	CPPD
Priority Maintenance	1 Hour	4 Hours	Housing
Patient Care	1 Hour	4 Hours	MPPD
Elect. Improv.	3 Days	10 Days	MPPD
Elect. Improv.			CPPD, Housing
Renovations			CPPD, MPPD
Renovations/AptChk			Housing



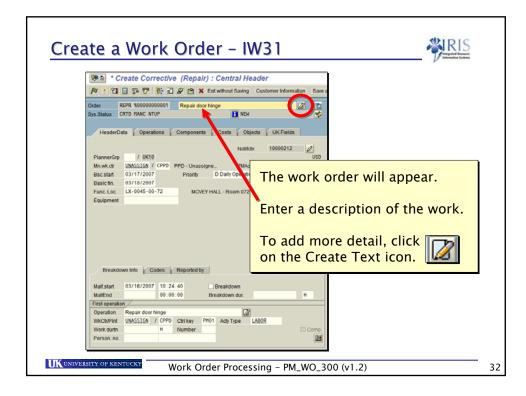
	nal Location	- V triggistel Fourier Information Systems
Functional Location (1) Asset		most F
Asset Company Code Functional Location Maximum No. of Hits	500	Asset Cost center Uppermost FunctLocs by StructIndicator Uppermost FunctLocs by category Uppermost FunctLocations by company area Uppermost FunctLocations by location Location list Address Text (= Description) Functional location list (service) Structural display Classification
	The Functional Location se appear. Navigate to the Text (= De	

Functional Locatior	ı (1)	
Address	Text (= Descrip	
Description	mcve	vt-
Language Key	EN	
Functional Location		
Maximum No. of Hits	500	Enter your search text in the Description field The asterisk is the wildcard character. Example: *mcvey* for McVey Hall. Then press the Enter key.
🖌 🎲 🚺 🔣		

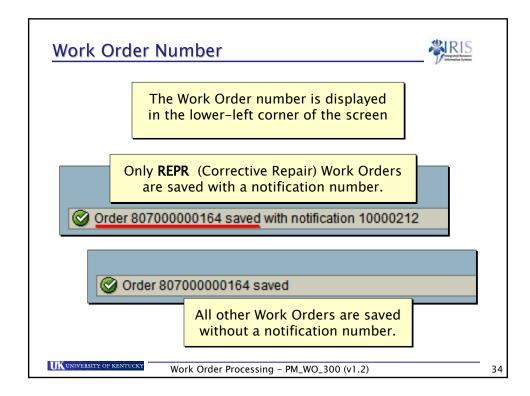
tional Lo		Vitamin
🗁 Functional Locat	ion (1) 155 Entries found	
Address	Text (= Description) Functional lo	
	$\overline{\nabla}$	
🖌 🖂 🕅 🚱		
	Description of functional locat Language	
LX-0045	MCVEY HALL EN	
LX-0045-00-08	MCVEY HALL - Room 008 EN	
LX-0045-00-09	MCVEY HALL - Room 009 EN	
LX-0045-00-09A	MCVEY HALL - Room 0	1
LX-0045-00-12	MCVEY HALL - Room 0 The Functional Legention	
LX-0045-00-13	MCVEY HALL-ROOM O The Functional Location	
LX-0045-00-14	MCVEY HALL - Room 0 matches will be displayed.	
LX-0045-00-14A	MCVEY HALL-Room 0 III al CITES WITT DE UISPIAYEU.	
LX-0045-00-14B	MCVEY HALL - Room 0	
LX-0045-00-15	MCVEY HALL - Room 0	
LX-0045-00-15A	MCVEY HALL-Room Double-click on the	
LX-0045-00-16	MCVEY HALL - Room 0	
LX-0045-00-57	MCVEY HALL-ROOM 0 appropriate location to	
LX-0045-00-58	MCVEY HALL-Room 0 populate the Eurotional	
LX-0045-00-58A	MCVEY HALL-ROOM OF populate the Functional	
LX-0045-00-58B	MCVEY HALL-Room 0 Location field on the Work	
LX-0045-00-59		
LX-0045-00-60	MCVEY HALL - Room 0 Order. Then press enter.	
LX-0045-00-60A	MOVELLINE - ROOM O	
LX-0045-00-61	MCVEY HALL - Room 0	
LX-0045-00-69 LX-0045-00-71	MCVEY HALL - Room 069 EN MCVEY HALL - Room 071 EN	
LX-0045-00-71	MCVEY HALL - Room 071 EN MCVEY HALL - Room 072 EN	
LX-0045-00-72	MCVEY HALL - Room 072 EN	
LX-0045-00-73	MCVEY HALL - Room 073 EN MCVEY HALL - Room 075 EN	

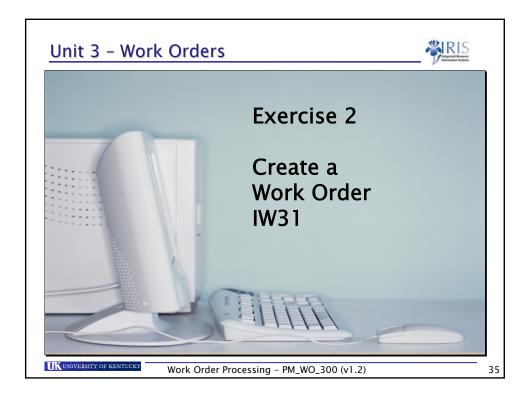


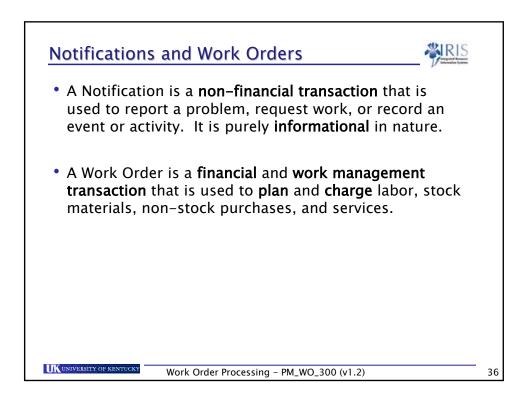
C Object Information		ronment /	
• 🐼 🖁	18 67 2 19	Doc 🔟 Sched. 🚹 Mnt.	
Select indic.since 1 BrkdnReptd) 0 NotifCreat 4 OrdsCrtd 3 Description	0/2005 Select.notif.since ProcssD: 역 CompNo 역 Compl.or	ays 0 IS Notif.	
Description			
Fill in holes in door	r and re-paint door	If there have been 3 or more	
Fill in holes in door	r and paint door	work orders for this functional	
	,	location during the previous 12	
Last active order		e .	
Short text Bas_start date	Fill in holes in door and p 10/17/2006	inonicio, che objecci inormacioni	
Basic fin, date	11/21/2006	box appears.	
Priority	S		
		Press Enter to proceed.	

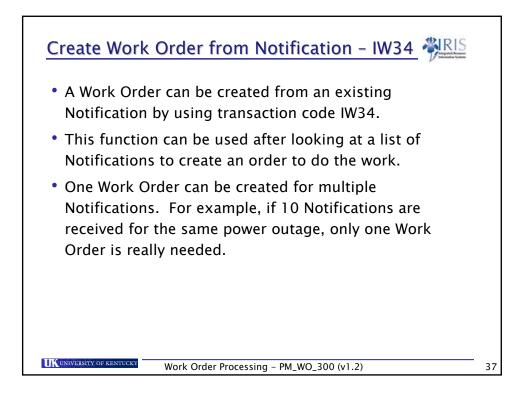


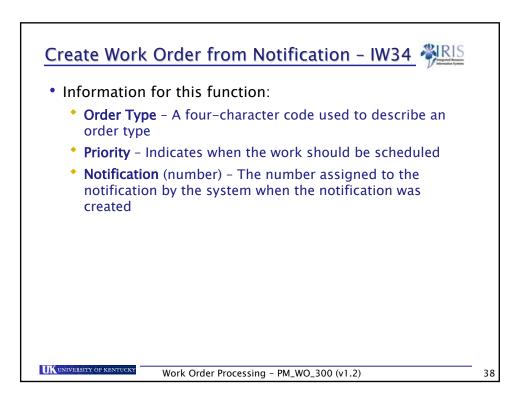
🤋 🗈 🔺 (Create Correctiv	e (Repair) : C	entral Header		V
P 🛉 🕤	I 🖩 🍄 🐬 🛃 🗉	🖉 🗎 🗙 Exit w	ithout Saving Customer Inf	ormation Save a	
Order Sys.Status	REPR %00000000001 CRTD MANC NTUP	Repair door hinge	1 NEW		
Header	Data Operations	Components C	osts Objects UK Fi	lds	
PlannerGr	p / UK10		Notifctn 100002	12 Ø	
Mn.wk.ctr		PPD - Unassigne			
Bsc start	03/17/2007	Priority DI	For planr	nina purpo	oses you may
Basic fin. Func. Loc.	03/18/2007 LX-0045-00-72	MCVEY HALL			
Equipmen		MOVETHAL	want to e	nter an e	stimate of the
			labor tim	e require	d.
				erequire	
			Click on to save t	the Save i ne order.	con 📙
Break	down Info Codes	Reported by	L		
Malf.start	03/16/2007 10:24	1:40 Br	eakdown		
MalfEnd	00:00	0:00 Break	kdown dur.	H	
First opera					
Operation	Repair door hinge UNASSION CPPD	Ctrl key PM01	Acty Type LABOR		
Work durtr		Number	and the second	Comp.	
1					



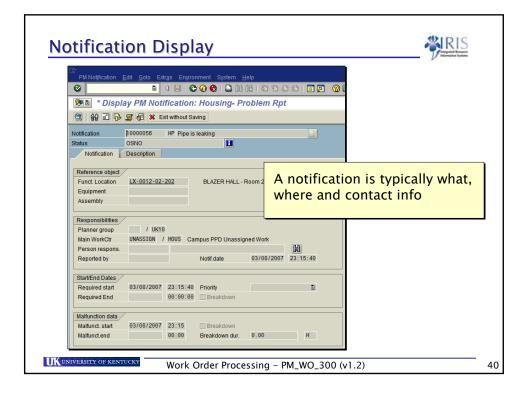


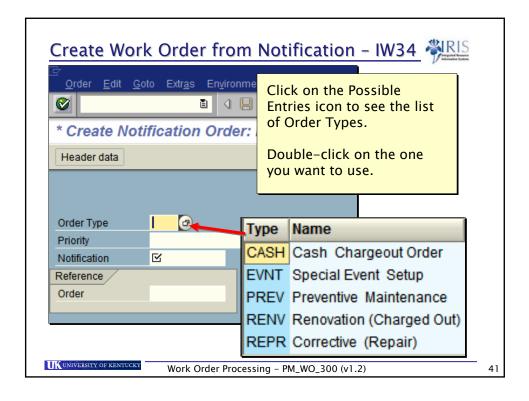


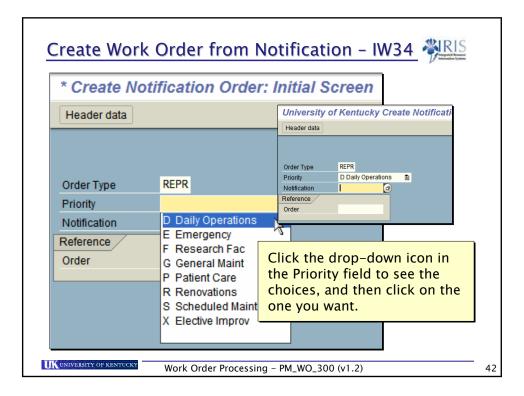




Create Work Order from Notif	fication - IW34 🆓 RIS
Order Edit Goto Extras Environment Sy Image: System of the system Image: System of the system Image: System of the system Image: System of the system Image: System Image: System of the system Image: System of the system Image: System of the system Image: System System Image: System </th <th>名 😧 I 🖴 (</th>	名 😧 I 🖴 (
Header data	
Order Type 📔 🕝 Priority 📑 Notification 🖾	Fields on the first screen: Order Type Priority Notification
Reference Order UK UNIVERSITY OF KENTLICKY Work Order Processing - PM	

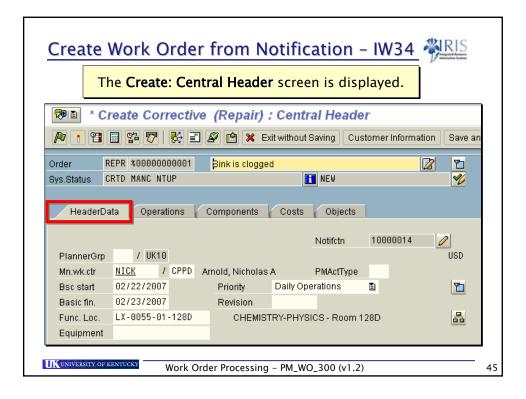


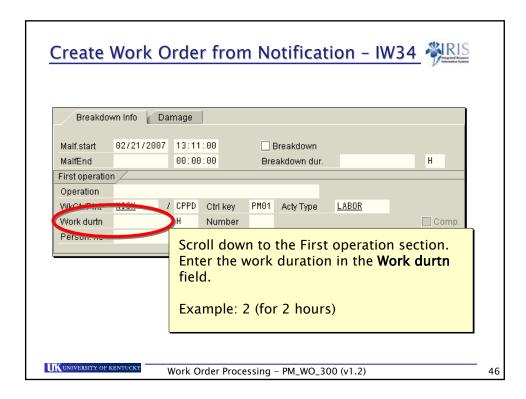


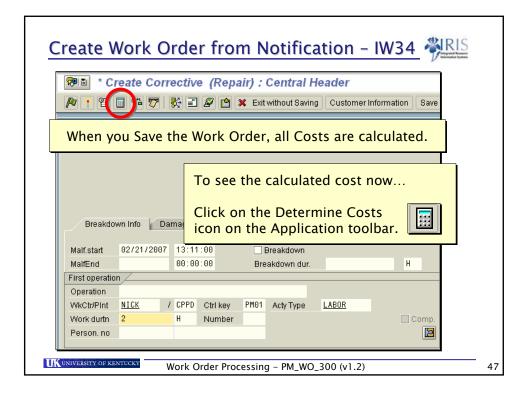


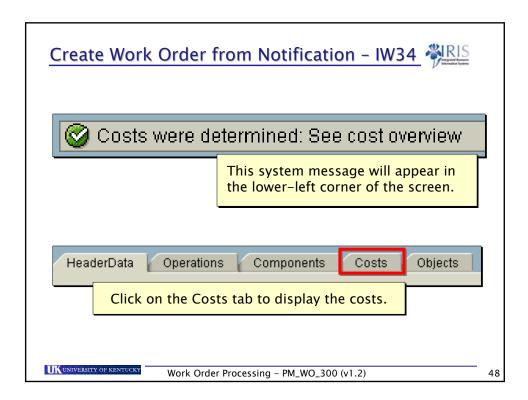
Create Work	Order	r from Notification – IW	34 PIRIS	
Create Notif	icatio	n Order: Initial Screen		
Header data				
Order Type	REPR			
Priority	D Dai	ly Operations 🗈		
Notification				
Reference		Type the Notification numbe	er in the	
Order		Notification field.		
		If you do not know the num on the Possible Entries icon for it.		
UK UNIVERSITY OF KENTUCKY	Work Or	rder Processing – PM_WO_300 (v1.2)		43

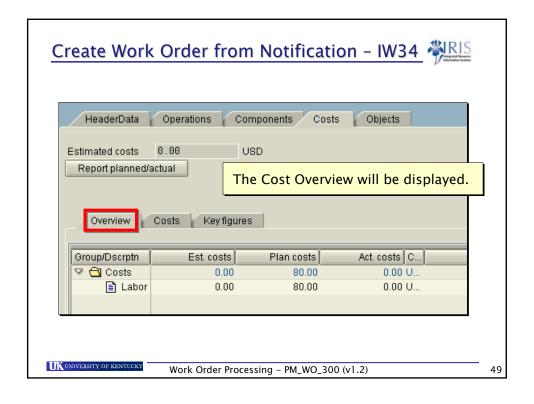
reate Work Or	der from Notification - IW34 🆓 RIS
	to Extr <u>a</u> s En <u>v</u> ironment S <u>v</u> stem <u>H</u> elp
Ø	🖹 🕔 🔛 I 😋 🐼 😒 I 🖴
* Create Notin	fication Order: Initial Screen
Header data	
Order Type	Press the Enter key or click on the Enter icon.
Priority	D Daily Operations
Notification	10000127 🕑
Reference	
Order	
JNIVERSITY OF KENTUCKY WO	ork Order Processing – PM_WO_300 (v1.2)

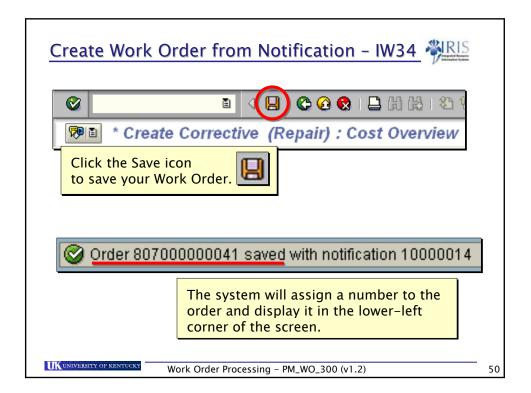


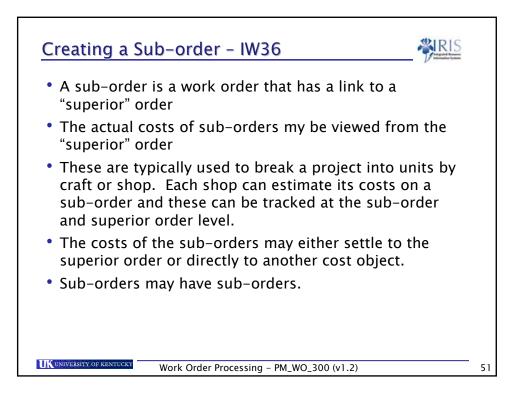


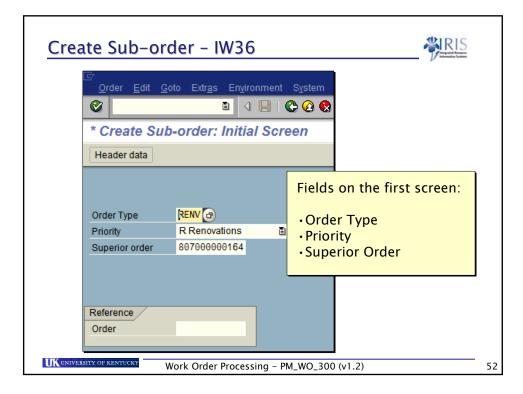


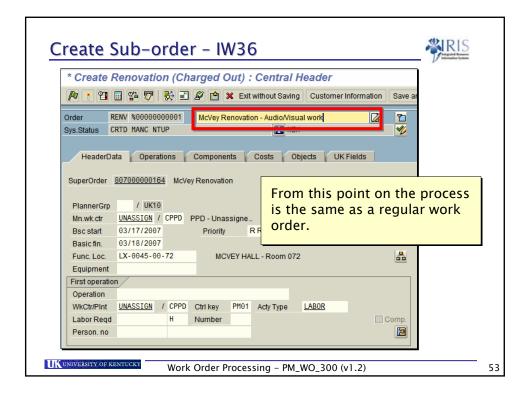


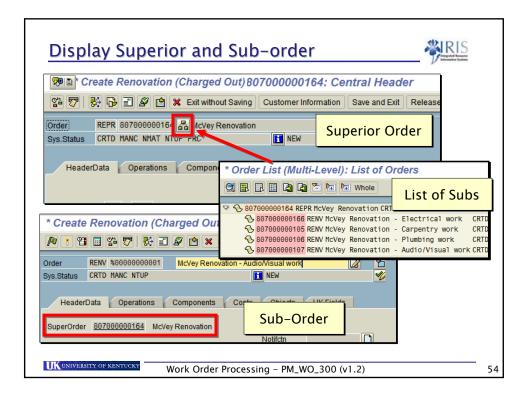


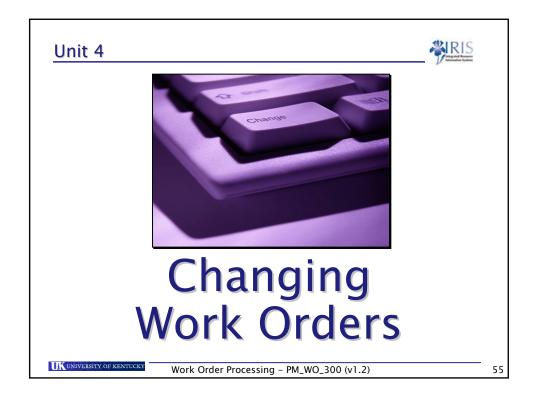


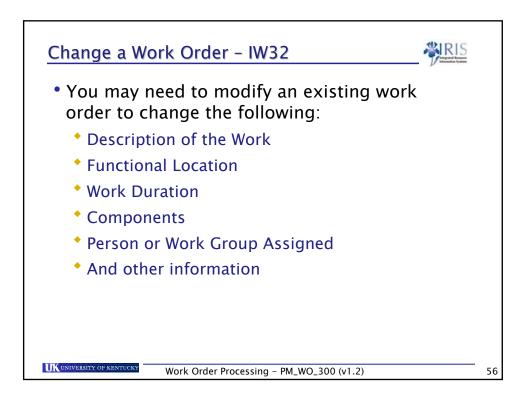


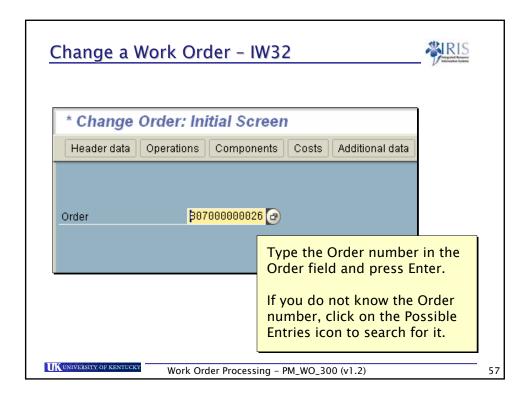


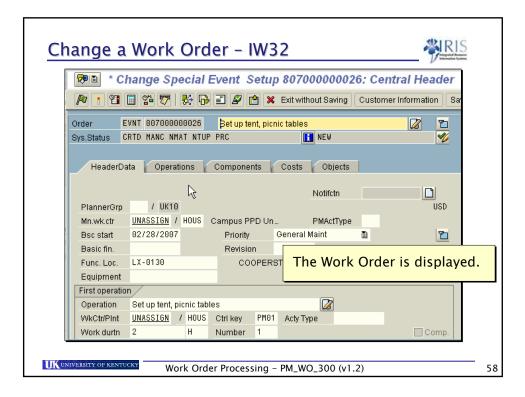




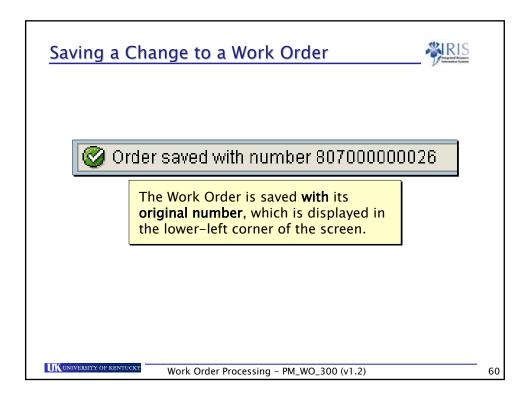






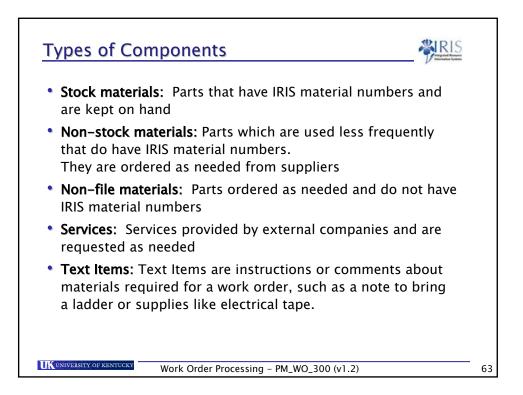


Խ 🖹 🔺 C	hange Special Eve	ent Setup 80700000026: Central Header
P ¥ 😭	🖩 🍄 🐬 😽 🔂 🗉	🖉 📋 🗙 Exit without Saving 🛛 Customer Information 🛛 Sa
	EVNT 807000000026 SI	et up tent, tables, chairs, podium
HeaderD: PlannerGrp Mn.wk.ctr Bsc start Basic fin. Func. Loc. Equipment First operation Operation	/ UK10 UNASSIGN / HOUS Carr 02/28/2007 F LX-0130	We needed to add "chairs, podium" to the work description and increase the work duration from 2 hours to 3 hours. Remember you can also change: •Functional Location •Work Duration •Components •Person or Work Group Assigned •And other information
The second print	UNASSION / HOUSE LI	mber 1

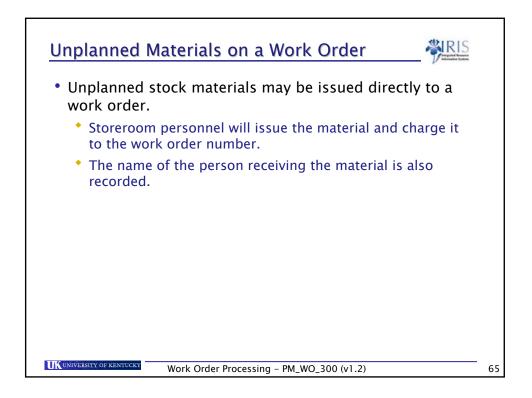


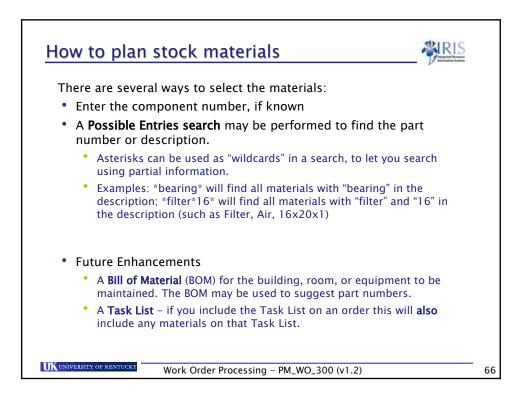




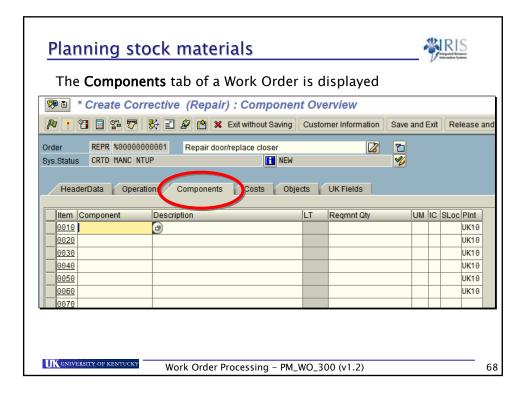




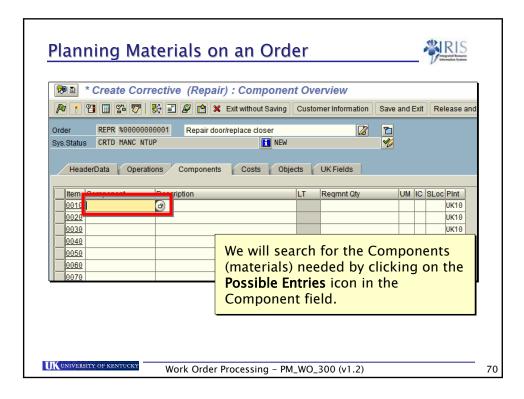


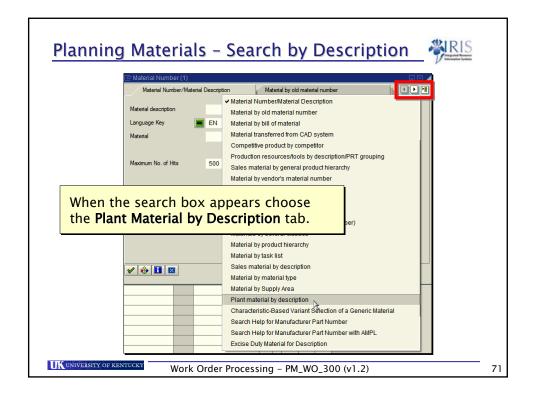


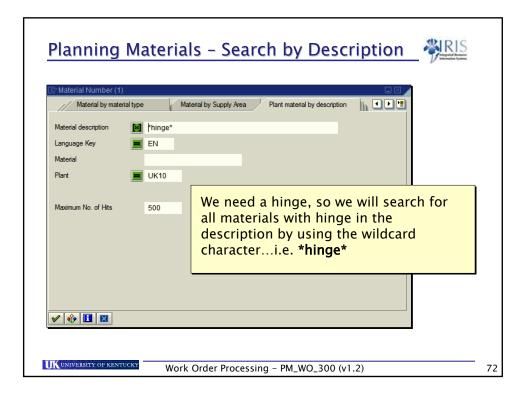
₩∎ * C	reate Corrective	on an Order Image: Constraint of the second sec
Order	REPR %00000000001 CRTD MANC NTUP	Repair door/replace closer
PlannerGrp	/ UK10	Components Costs Objects UK Fields Notifctn 10000215
Mn.wk.ctr Bsc start Basic fin. Func. Loc. Equipment	UNASSIGN / CPPD P 03/17/2007 03/18/2007 LX-0045-00-72	PD-Unassigne PMActType We want to add materials to an order. Click on the Components tab.
Lyupment		



Columns on the Components Tab	
HeaderData Operations	Components Costs Objects
Item Component Descri	ption Reqmnt Qty UM IC SLoc PInt
ltem	Sequential number on the list
Component	The component number in IRIS
Description	Text describing the component
Reqmnt Qty	Quantity required for the work
UM	Unit of Measure, such as EA for each
IC	Item Category; Stock, Non-stock, etc.
SLoc	Storage Location
PInt	Plant; always UK10
UK UNIVERSITY OF KENTUCKY WOR	k Order Processing – PM_WO_300 (v1.2)

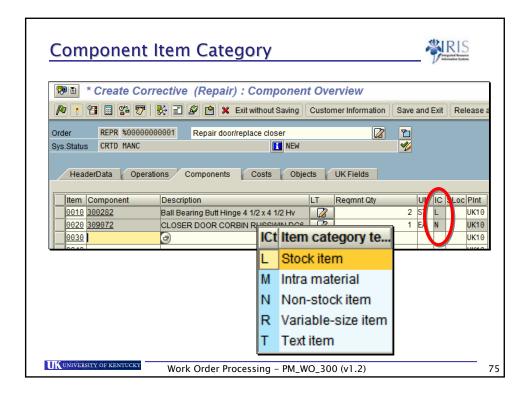


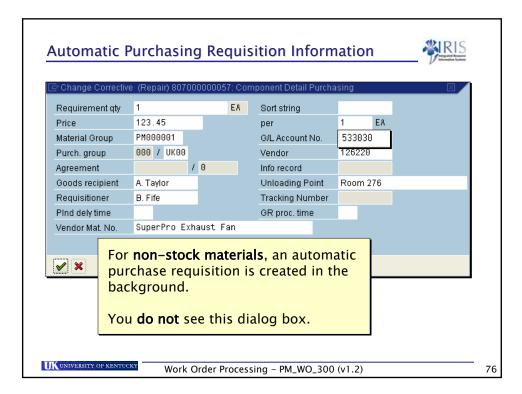


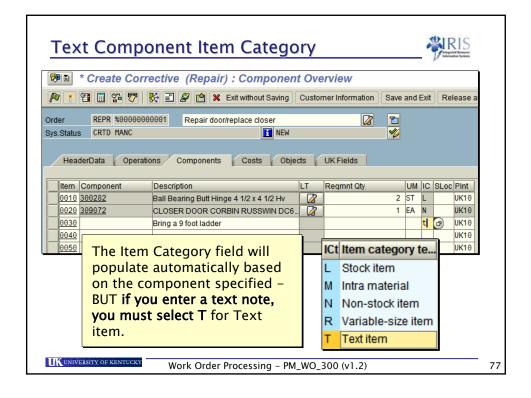


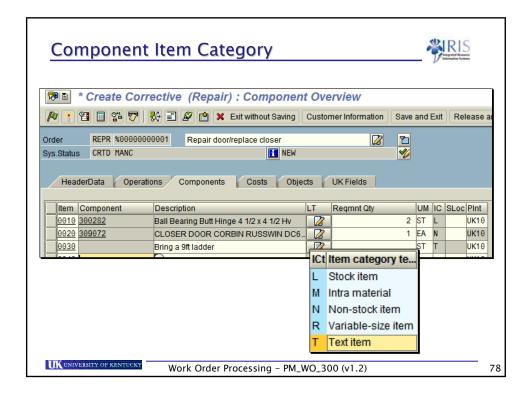
🔄 Material Number (1) 27 Entries found				
Material by material type Materia	l by Supply A	rea Plant materia	al by description	
	r			-
				-
Material description		age Materi PInt		-
#90110 & #10760 HINGE & BASEPLATE 18" X 18" B LABELED BOTTOM HINGED SS CH	EN .	300281 UK10 302066 UK10		
5 X 5 BB1168 US26D HINGE	HU EN EN	302066 UK10 300283 UK10		
5" X 4 1/2" HINGE BB1168 US26D	EN	300283 UK10		
BALL BEARING BUTT HINGE 4 1/2 X 4 1/2 HV	EN	300283 UK10		
BB1163 4 1/2 US26D HALF SURFACE HINGE	EN	300287 UK10		
BB1279 4.5 X 4.5 BROLNZE HINGE US10B	EN	300291 UK10		
BEMIS WHITE HINGE TRAYCO # 0283903	EN	300524 UK10		
BLUM HINGE 71T6550 & 175H9190				
DOOR STOP, HINGE PIN	The	e search	results app	ear.
HINGE 1/2 SURFACE 4 1/2 MCKINNEY T277				
HINGE 1/2 SURFACE BB 4 1/2 US26D MCKI				
HINGE 4 1/2 BB FULL SURFACE HINGE CONTINUOUS 84 INCH	Doi	ublo_clic	k on the de	sired materia
HINGE FILLER-DOOR 4 1/2 W-583				
HINGE FULL MORT BB 4 1/2X4 1/2 US26D S	to r	populate	the Compo	nent field.
HINGE FULL MRT 4 1/2X4 1/2 US26D SET/3		opulate	and compo	inent inclui
HINGE, 4 1/2, FM, NRP, US26D, MCKINNEY				
HINGE, FULL MORTISE, BALL BEARING, 4 1/2	EN	303077 UK10		
HINGE, HALF SURFACE, # BB1173, 4 1/2", B	EN	300285 UK10		
HINGE, PIVOT , LH 626 EM19U	EN	300199 UK10		
HINGE, PIVOT, RH 626 EM19U	EN	300198 UK10		
HINGE, TIGHT PIN, 2 X 2, ZINC PLATED, 10	EN	303076 UK10		
HINGE,FM, 4-1/2,US3 HS-060 HINGE SHIM (DON-JO) # 924035	EN EN	308892 UK10 300290 UK10		
REMOVABLE SPLIT LID HINGES IN THE CENT		300290 UK10 311711 UK10		
REMOVABLE SPLIT LID HINGES IN THE CENT	EN	302083 UK10		

				an Ord				<i>v</i>	Information Systems
				: Compone					
	i 🕈 🏹	👯 🗉 2	9 🗋 🗙	Exit without Saving	Custo	mer Informatio	on Save	and Exit	Release
01001	EPR %000000 RTD MANC	00001	Repair door/	replace closer		<u>م</u>	8 1		
HeaderDat	ta Operat	ions C	omponents	Costs Ob	jects	UK Fields			
Item Comp	ponent	Descript	tion		LT	Regmnt Qtv		UM IC	SLoc Pint
0010 30028	0.0								
	<u> 02</u>		ring Butt Hing	e 4 1/2 x 4 1/2 Hv			2	ST L	UK10
0020		Ball Bea	ring Butt Hing	e 4 1/2 x 4 1/2 Hv			2	ST L	UK10
0030		a					2	ST L	UK10 UK10
		a		required.			2	ST L	UK10
0030 0040	Enter	a the q	uantity	required.		tegory	2	ST L	UK10 UK10 UK10
0030 0040	Enter The u	the q	uantity measu	required. re and ite	m ca		2	ST L	UK10 UK10 UK10
0030 0040	Enter The u	the q	uantity measu	required.	m ca		2	ST L	UK10 UK10 UK10
0030 0040	Enter The u fields	the q nit of will p	uantity measu oopulate	required. re and ite	m ca ically		2	ST L	UK10 UK10 UK10
0030 0040	Enter The u fields	the q nit of will p	uantity measu oopulate	required. re and ite e automat	m ca ically		2	ST L	UK10 UK10 UK10






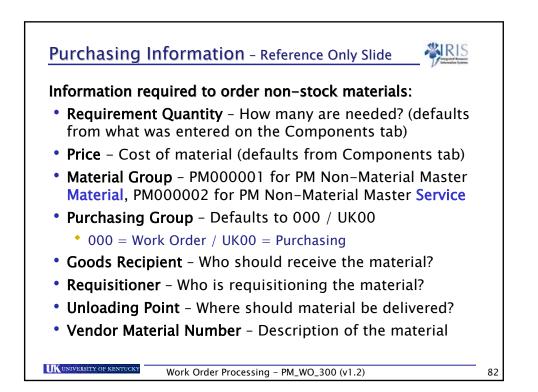


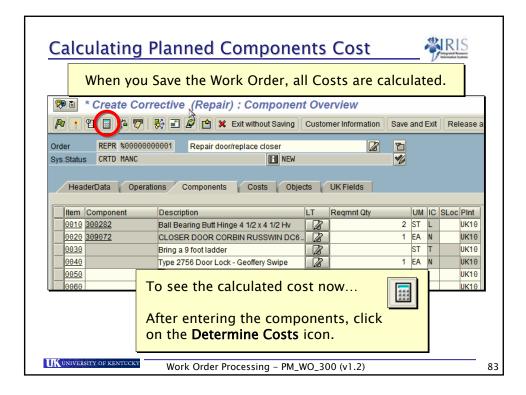


<u>Stock</u>	Materials - Availabilit	C Defended by press
	 University of Kentucky Change IV Image: Image: Image:	aintenance order 4000031: Component usiness) X Exit without Saving Save and Exit Cu
	Order PH01 4000031 Order to demonstrat	estock materials
	You will be able to check materials available using the Material Availability icon	Regmmt Oby UMI IC SLoc/Pint 1 EA L UK00 UK00 UK00 UK00
	0138 0148 0150 0150 0150 0177 0188 0188 € E List ◆	Sraph
TIK UNIVERSIT	COF KENTUCKY Work Order Processing -	

Non-fi	ile Ma	terials				-		RIS gride Frances matters by two
		ective (Repair) : Componen		erview mer Information	Save	and	Exit	Release ar
01001	PR %0000000 TD MANC a Operatio	New	cts	UK Fields	2			
Item Compo 0010 300282 0020 309072 0030 0040	2	Description Ball Bearing Butt Hinge 4 1/2 x 4 1/2 Hv CLOSER DOOR CORBIN RUSSWIN DC6. Bring a 9 foot ladder Type 2756 Door Lock - Geoffery Swipe		Reqmnt Qty	2	UM ST EA ST ea	IC L N T	SLoc PInt UK10 UK10 UK10 UK10
0050	descri	non-file component, en ption, quantity, and un the Enter key to procee	t of					UK10
UK UNIVERSITY O	DF KENTUCKY	Work Order Processing – PM_V	VO_3(00 (v1.2)				

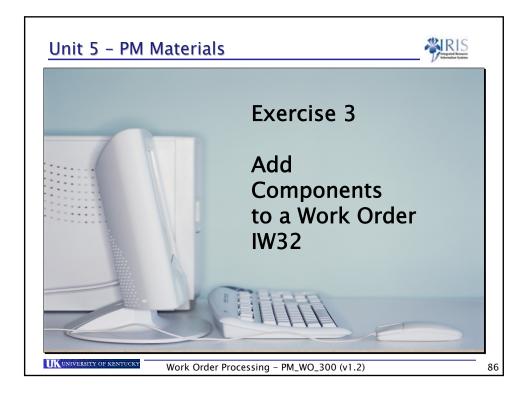


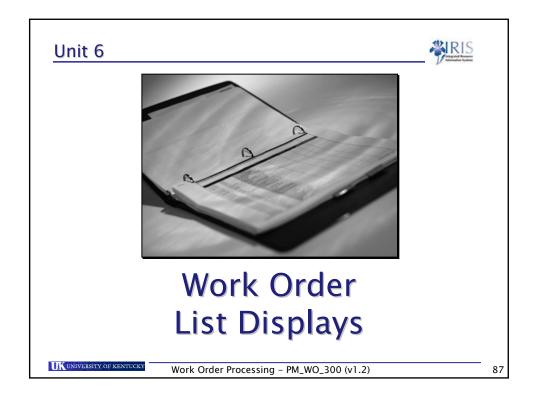


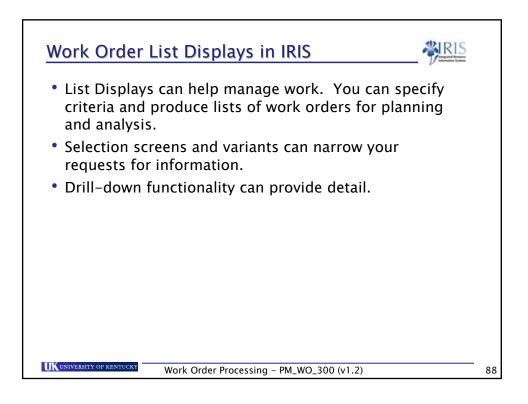


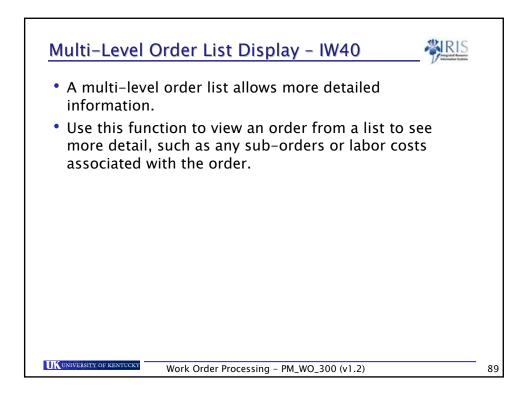
Plann	ed Cost E	Display				WIRIS Inspired Brown
		ive (Repair) : (/iew	Save a	
Order Sys.Status	REPR %000000000000000000000000000000000000					
Header	Data Operations	Components	Costs Obje	ects UK Fields		
Estimated c Report pla	osts 0.00 anned/actual	the Costs Services	s Overvie are hand	led the same		
Overvie	ew Costs Ke		.K materi	al purchase.		
Group/Dso	rptn	Est. costs	Plan costs	Act. costs C		
V 🔁 Cos		0.00	641.48	0.00 U		
	Labor	0.00	102.68	0.00 U		
	Purchased Material Stock Material	0.00 0.00	257.50 281.30	0.00 U 0.00 U		
UNIVERSITY	OF KENTUCKY	/ork Order Proces	sing – PM_W	/O 300 (v1.2)		

 	<u>E</u> dit <u>G</u> oto Extr <u>a</u> s	Envir	tem <u>H</u> elp			
Ø		8 8 8) 😧 I 🗳 🖨 🖓 I 🎗	2 10 A 20 I 🗶	2 🕜 🖪	
100	Create Corre	ective (Repair)) : Cost Overvie	W		
	1 🖩 🚰 🐬 🏅) I 🖉 🖻 🗙	Exit without Saving C	ustomer Information	Save and Ex	
Order	REPR %00000000		/replace closer			
Sys.Status	CRTD MANC PRC	Repair door	NEW			
Head	erData Operation	ns Components	Costs Objects	UK Fields		
Estimated		When yo	Costs Objects Ou have fir nents, clicl	nished ad		8
Estimated	costs 0.00 planned/actual	When yo	ou have fir	nished ad		8
Estimatec Report Over	costs 0.00 planned/actual view Costs	When yo Compor	ou have fir ients, clicl	nished ad < the Save		8
Estimated Report Over	costs 0.00 planned/actual view Costs	When yo Compor	pu have fir nents, clicl	the Save		8
Estimated Report Over	costs 0.00 planned/actual view Costs scrptn osts Labor	When yc Compor Key figures Est. costs 0.00 0.00	Du have fir nents, clicl	nished ad < the Save		8
Estimated Report	costs 0.00 planned/actual view Costs scrptn osts	When yc Compor Key figures Est. costs 0.00 0.00	Plan costs 641.48 102.68 257.50	Act. costs [C]		8

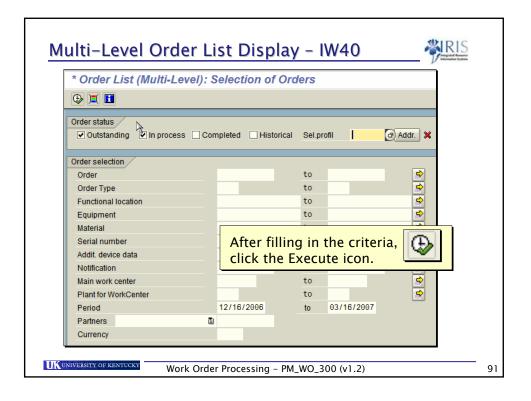


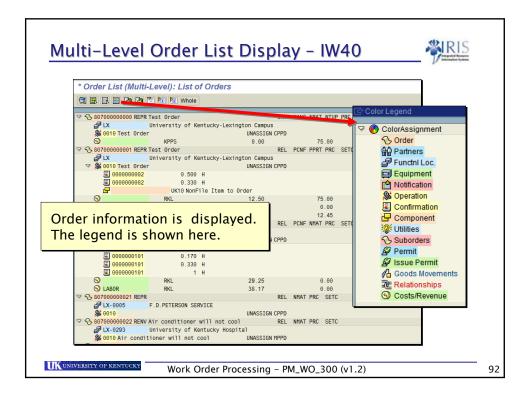


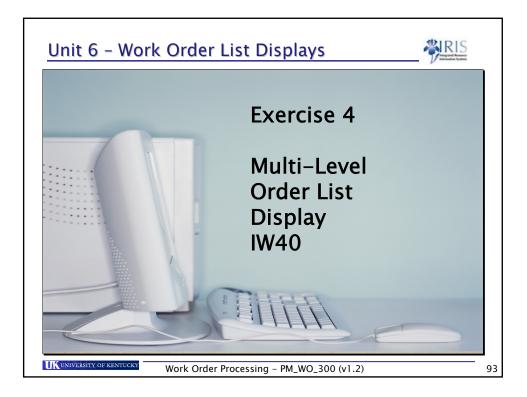




Multi-Level Or	der List Dis	play - IW40	NRIS			
* Order List (Multi-Le	vel): Selection o	f Orders				
⊕ ≡ ∎						
Order status Outstanding In proces	s Completed His	torical Sel.profil	Addr. 🗙			
Order selection						
Order		to	\$			
Order Type		to	<u></u>			
Functional location		to				
Equipment		to	e			
Material		to	_			
Serial number		to	e			
Addit. device data		to		ì		
Notification	To display s	pecific work or	ders, vou can			
Main work center	set criteria such as Order number, Type,					
Plant for WorkCenter	· · · · ·					
Period		ctional Location				
Partners	To search o	n any field, clic	k on the 📳			
Currency	Possible En	tries icon for th	at field. 🔛			
	-					
UK UNIVERSITY OF KENTUCKY W	ork Order Processin	g - PM_WO_300 (v1.2)			



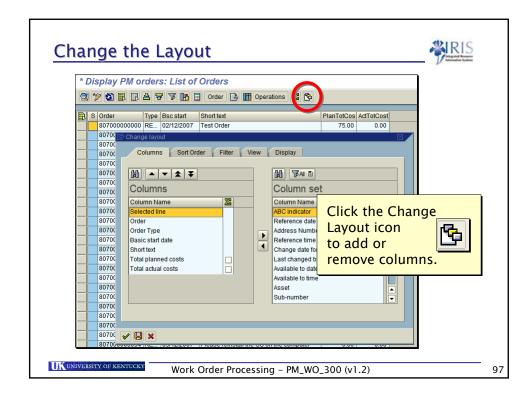


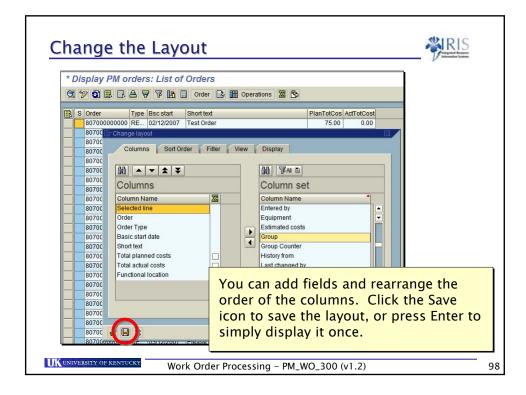


Order status		
	mpleted Historical Sel.profil @Addr. 🗙	
Order selection Order Order Type	to 🗢	
Functional location Equipment Material Serial number Addit device data Notification Main work center Plant for WorkCenter	To display certain wor first specify your criter Order Status, Type, an Location.	ria, such as
Period Partners E Currency	12/16/2006 to 03/16/2007	

* Display PM orders:	Selection of Orders
🕒 🚹 Settlement Receiver	PRT 🗱 Exit without Saving
order status ✓ Outstanding ✓ In process	Completed Historical Sel.profil Addr. X
Order selection	
Order	Our criteria will display a list of REPR
Order Type	(Repair) Work Orders that are
Functional location	• • •
Equipment	Outstanding (Not Released) or
Material	In process (Released).
Serial number	
Addit. device data	Click on the Execute icon. 🕸
Notification	
Main work center	
Plant for WorkCenter	to 🕏
Period	12/16/2006 t 12/31/9999
Partners	
Currency	

* [Display PM o	rder	s: List of	Orders						
Q	🦻 🖪 🖪	4	7 7 🖪 🛙	Order 🍃	🚹 Operations 🔀 🔁					
B	S Order	Туре	Bsc start	Short text		PlanTotCos	ActTotCost			
	80700000000	RE	02/12/2007	Test Order		75.00	0.00			
	80700000001	RE	02/06/2007	Test Order		87.45	20.75			
	80700000020	RE	02/09/2007			0.00	67.42			
1	80700000021	RE	02/09/2007			0.00	0.00			
1	80700000024	RE	02/20/2007	Test send WO	to Customer	0.00	0.00			
	80700000025	RE	02/15/2007	Test send to email in envelope		0.00	0.00			
	80700000026	RE	02/20/2007	Fix this heat pu	Imp	300.00	0.00			
	80700000027	RE	02/13/2007	Fix door handle	e	0.00	50.00			
1	80700000029	RE	02/14/2007	Test email		-	I			
1	80700000030	RE	02/14/2007	Email testing :	The results display as a li					
	80700000031	RE	02/20/2007	Testing emial	of orders that					
ĺ	80700000040	RE	02/22/2007	Test Order wit						
Ĩ	80700000041	RE	02/22/2007	A second orde	criteria specif	led.				
	80700000064	RE	02/21/2007	Intergrated Tes	sting -REPR	102.68	0.00			
	80700000066	RE	03/01/2007	Int Test 2 REPI	R	51.34	0.00			





Isplay PM orders: List of Orders Image: Solution of the state of the									
Sorder Type Bsc start Short text PlanTotCos ActTotCo FunctLocation 80700000000 RE 02/12/2007 Test Order 75.00 0.00 LX 807000000001 RE 02/02/2007 Test Order 75.00 0.00 LX 807000000001 RE 02/09/2007 Test Order 87.45 20.75 LX 807000000021 RE 02/09/2007 Test send W0 to Customer 0.00 67.42 LX-0005 807000000024 RE 02/15/2007 Test send W0 to Customer The new layout appears 807000000025 RE 02/13/2007 Test send to email in envelope No 50.00 LX-0293 80700000026 RE 02/13/2007 Fix door handle 0.00 50.00 LX-0293 807000000027 RE 02/13/2007 Test email 0.00 0.00 LX-0293 807000000027 RE 02/14/2007 Test email 0.00 0.00 LX-0293 807000000028									
Sorder Type Bsc start Short text PlanTotCos ActTotCo FunctLocation 80700000000 RE 02/12/2007 Test Order 75.00 0.00 LX 807000000001 RE 02/02/2007 Test Order 75.00 0.00 LX 807000000001 RE 02/09/2007 Test Order 87.45 20.75 LX 807000000021 RE 02/09/2007 Test send W0 to Customer 0.00 67.42 LX-0005 807000000024 RE 02/15/2007 Test send W0 to Customer The new layout appears 807000000025 RE 02/13/2007 Test send to email in envelope No 50.00 LX-0293 80700000026 RE 02/13/2007 Fix door handle 0.00 50.00 LX-0293 807000000027 RE 02/13/2007 Test email 0.00 0.00 LX-0293 807000000027 RE 02/14/2007 Test email 0.00 0.00 LX-0293 807000000028									
S Order Type Bsc start Short text PlanTotCos AdtTotCo FunctLocation 80700000000 RE 02/12/2007 Test Order 75.00 0.00 LX 807000000001 RE 02/19/2007 Test Order 87.45 20.75 LX 807000000020 RE 02/09/2007 0.00 67.42 LX-0005 807000000021 RE 02/19/2007 Test send W0 to Customer The new layout appears. 807000000025 RE 02/15/2007 Test send to email in envelope The new layout appears. 807000000026 RE 02/13/2007 Fix dor handle 0.00 50.00 LX-0293 807000000027 RE 02/13/2007 Test email 0.00 0.00 LX-0293 807000000028 RE 02/13/2007 Test email 0.00 0.00 LX-0293 807000000029 RE 02/14/2007 Test email 0.00 0.00 LX-0293 807000000003 RE 02/14/2007	* D)is	play PM o	rder	s: List of	Orders			
S Order Type Bsc start Short text PlanTotCos AdtTotCo FunctLocation 80700000000 RE 02/12/2007 Test Order 75.00 0.00 LX 807000000001 RE 02/19/2007 Test Order 87.45 20.75 LX 807000000020 RE 02/09/2007 0.00 67.42 LX-0005 807000000021 RE 02/19/2007 Test send W0 to Customer The new layout appears. 807000000025 RE 02/15/2007 Test send to email in envelope The new layout appears. 807000000026 RE 02/13/2007 Fix dor handle 0.00 50.00 LX-0293 807000000027 RE 02/13/2007 Test email 0.00 0.00 LX-0293 807000000028 RE 02/13/2007 Test email 0.00 0.00 LX-0293 807000000029 RE 02/14/2007 Test email 0.00 0.00 LX-0293 807000000003 RE 02/14/2007		60		AF		Order 🕞 🎟 Operations 🗺 🕅	1		
80700000000 RE 02/12/2007 Test Order 75.00 0.00 LX 80700000001 RE 02/06/2007 Test Order 87.45 20.75 LX 80700000002 RE 02/09/2007 Test Order 0.00 67.42 LX-0005 80700000021 RE 02/09/2007 Test send W0 to Customer The new layout appears 0.00 80700000025 RE 02/15/2007 Test send to email in envelope Test send V0 to Customer The new layout appears 807000000026 RE 02/20/2007 Fix this heat pump V-0293 807000000027 RE 02/13/2007 Fix door handle 0.00 50.00 LX-0293 807000000029 RE 02/14/2007 Test email 0.00 0.00 LX-0293 807000000029 RE 02/14/2007 Test email 0.00 0.00 LX-0293 807000000030 RE 02/14/2007 Test email 0.00 0.00 LX-0293	8	6					9		
80700000000 RE 02/12/2007 Test Order 75.00 0.00 LX 80700000001 RE 02/06/2007 Test Order 87.45 20.75 LX 80700000002 RE 02/09/2007 Test Order 0.00 67.42 LX-0005 80700000021 RE 02/09/2007 Test send W0 to Customer The new layout appears 0.00 80700000025 RE 02/15/2007 Test send to email in envelope Test send V0 to Customer The new layout appears 807000000026 RE 02/20/2007 Fix this heat pump V-0293 807000000027 RE 02/13/2007 Fix door handle 0.00 50.00 LX-0293 807000000029 RE 02/14/2007 Test email 0.00 0.00 LX-0293 807000000029 RE 02/14/2007 Test email 0.00 0.00 LX-0293 807000000030 RE 02/14/2007 Test email 0.00 0.00 LX-0293	a	s	Order	Туре	Bsc start	Short text	PlanTotCos	ActTotCo	FunctLocation
80700000020 RE 02/09/2007 0.00 67.42 LX-0005 80700000021 RE 02/09/2007 Test send W0 to Customer The new layout appears. 80700000025 RE 02/15/2007 Test send to email in envelope The new layout appears. 80700000026 RE 02/15/2007 Test send to email in envelope The new layout appears. 80700000027 RE 02/13/2007 Fix don handle 0.00 50.00 LX-0293 807000000029 RE 02/13/2007 Test email 0.00 0.00 LX-0293 807000000029 RE 02/13/2007 Test email 0.00 0.00 LX-0293 807000000020 RE 02/14/2007 Test email 0.00 0.00 LX-0293		-				Test Order			
807000000021 RE 02/09/2007 807000000024 RE 02/20/2007 Test send WO to Customer 807000000025 RE 02/15/2007 Test send to email in envelope 807000000026 RE 02/12/2007 Test send to email in envelope 807000000026 RE 02/13/2007 Fix this heat pump 807000000027 RE 02/13/2007 Fix door handle 0.00 50.00 LX-0293 807000000028 RE 02/14/2007 Test email 0.00 0.00 LX-0293 807000000030 RE 02/14/2007 Test email 0.00 0.00 LX-0293	-1		807000000001	RE	02/06/2007	Test Order	87.45	20.75	LX
807000000021 RE 02/09/2007 807000000024 RE 02/20/2007 Test send WO to Customer 807000000025 RE 02/15/2007 Test send to email in envelope 807000000026 RE 02/12/2007 Test send to email in envelope 807000000026 RE 02/13/2007 Fix this heat pump 807000000027 RE 02/13/2007 Fix door handle 0.00 50.00 LX-0293 807000000028 RE 02/14/2007 Test email 0.00 0.00 LX-0293 807000000030 RE 02/14/2007 Test email 0.00 0.00 LX-0293			807000000020	RE	02/09/2007		0.00	67.42	LX-0005
80700000025 RE 02/15/2007 Test send to email in envelope 80700000026 RE 02/20/2007 Fix this heat pump 807000000027 RE 02/20/2007 Fix this heat pump 807000000027 RE 02/13/2007 Fix door handle 0.00 50.00 LX-0293 807000000029 RE 02/14/2007 Test email 0.00 0.00 LX-0293 807000000030 RE 02/14/2007 Email testing 3 0.00 0.00 LX-063	-1		807000000021	RE	02/09/2007			0.00	1 X 0005
807000000028 RE 02/13/2007 First send to effect in envelope 807000000028 RE 02/20/2007 First send to effect in envelope 807000000027 RE 02/13/2007 Fix don handle 0.00 50.00 LX-0293 807000000029 RE 02/14/2007 Test email 0.00 0.00 LX-0293 807000000030 RE 02/14/2007 Test email 0.00 0.00 LX-0293			80700000024	RE	02/20/2007	Test send WO to Customer	The new	lavou	tannaara
80700000027 RE 02/13/2007 Fix door handle 0.00 50.00 LX-0293 807000000029 RE 02/14/2007 Test email 0.00 0.00 LX-0293 807000000030 RE 02/14/2007 Test email 0.00 0.00 LX-0293 80700000030 RE 02/14/2007 Email testing 3 0.00 0.00 LX-063	-i		80700000025	RE	02/15/2007	Test send to email in envelope	ine new	layou	t appears.
80700000029 RE 02/14/2007 Test email 0.00 0.00 LX-0293 807000000030 RE 02/14/2007 Email testing 3 0.00 0.00 LX-063	-1		80700000026	RE	02/20/2007	Fix this heat pump			
807000000030 RE 02/14/2007 Email testing 3 0.00 0.00 LX-0063			80700000027	RE	02/13/2007	Fix door handle	0.00	50.00	LX-0293
			807000000029	RE	02/14/2007	Test email	0.00	0.00	LX-0293
80700000031 RE 02/20/2007 Testing emial 4 0.00 0.00 LX-0005			80700000030	RE	02/14/2007	Email testing 3	0.00	0.00	LX-0063
			80700000031	RE	02/20/2007	Testing emial 4	0.00	0.00	LX-0005
807000000040 RE 02/22/2007 Test Order with Object List 1.92 215.00 LX-0293	-1		80700000040	RE	02/22/2007	Test Order with Object List	1.92	215.00	LX-0293
			80700000041	RE	02/22/2007	A second order with an Object List	0.94	6.25	LX-0293
807000000041 RE 02/22/2007 A second order with an Object List 0.94 6.25 LX-0293			80700000064	RE	02/21/2007	Intergrated Testing -REPR	102.68	0.00	LX-0005
807000000040 RE 02/22/2007 Test Order with Object List 1.92 215.00 LX-0293			807000000030 807000000031 807000000040	RE RE RE	02/14/2007 02/20/2007 02/22/2007	Email testing 3 Testing emial 4 Test Order with Object List	0.00 0.00 1.92	0.00 0.00 215.00	LX-0063 LX-0005 LX-0293
			80700000064	RE	02/21/2007	Intergrated Testing -REPR	102.68	0.00	LX-0005

